
Fully networked to NMEA 2000®





10.0/7.5 EDTA Marine Diesel Generator (Optional 24V ungrounded shown.)

The First Electronic Diesel Generators NMEA 2000® Certified


Westerbeke D-NET™ electronic generators are equipped with standard NMEA 2000® compliant databus communication. NMEA 2000® is a network for shipboard communications developed under National Marine Electronics Association (NMEA) standards. NMEA 2000® generators, combined with other certified components, allow boat builders and their customers to significantly reduce the cost, weight and space normally required to run cables throughout the vessel. All certified components freely communicate and are linked to just one NMEA 2000® cable using "T" connections that simplify networking.

Information At Your Fingertips

All Westerbeke D-NET™ generators have digital controls offering simplified and easy to understand information on operational status and, if necessary, system diagnostics. Westerbeke also features "at a glance" illuminated lights indicating proper operation. They monitor battery voltage, generator voltage, generator frequency, oil pressure, coolant and exhaust temperature. All this information may be viewed from a distance—all green lights indicate referenced systems are functioning properly. Further details are available on the screen display. The user may conveniently scroll for operational or diagnostic information without encountering "codes". Westerbeke uses text so the user does not have to refer to a manual to decipher numeric information.

Quiet, Slow-Speed Digital Operation

Operating at 1800-rpm with a newly designed, tuned air intake silencer and 3-cylinder engine, the 10.0 EDTA generator runs smooth and quiet. Augmenting this desired effect is the electronic governing that virtually eliminates "droop" when load is applied. Include the optional Sound Guard SST with high quality stainless steel base and frame with stylish powder coated aluminum panels and you have a generator as attractive as it is quiet.



10.0/7.5 EDTA Marine Diesel Generator (Optional 24V ungrounded shown.)

Standard Features

- NMEA 2000® compliant databus communication
- Digital display and diagnostics panel
- Electronic governing
- Safety shut-downs: overspeed, underspeed, low oil pressure, high exhaust and high coolant temperature
- AC circuit breaker
- 50 amp battery charging alternator
- Power take-off interface
- Self-bleeding fuel system
- Fresh water cooling and coolant recovery tank
- 45 degree water injected exhaust elbow
- Gear driven raw water pump
- Tuned air intake silencer
- Anti-vibration mounts fail safe rubber type
- Lube oil drain hose and drip tray
- Oil fill top and side
- Belt guard
- Operators' Manual and parts list
- 5-year limited warranty
- Meets CARB & U.S. EPA requirements

Digital Display









Generator Design

DESIGN: Brushless, four pole, revolving, power takeoff.

VOLTAGE REGULATION: Standard +/- 5% no load to full load. **FREQUENCY REGULATION:** .5 Hz (.6%) no load to full load.

INSULATION: Class "H" as defined by NEMA MG1-1.65.

TEMPERATURE RISE: Within NEMA MG1-22.40 definition when operating at full load.

COOLING: Cast centrifugal blower, direct connected.

ELECTROMAGNETIC INTERFERENCE LEVEL: Exceeds requirements for most marine radio-telephones and standard TVs.

	Electrical Characteristics					Ratings		Engine	
Model	Volts	Amps	Hertz	Phase	Wire	Power Factor	KW	RPM	Start
10.0 EDTA-614	120/240	83.3/41.6	60	1	4	1.0	10.0	1800	Remote
7.5 EDTA-514	230	32.6	50	1	4	1.0	7.5	1500	Remote

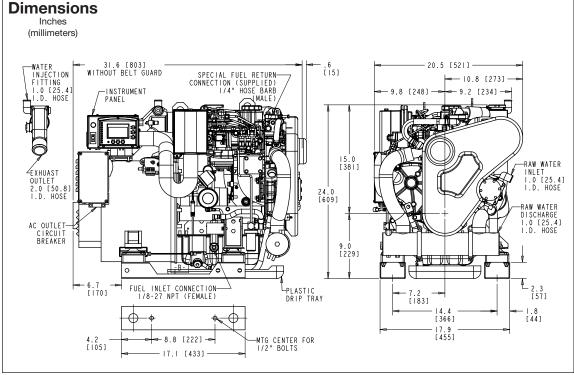
Three phase units are available at these ratings.

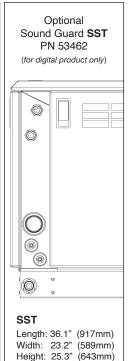
Specifications				
Number of cylinders	3 Cylinder vertical in-line			
Type	4 cycle			
Displacement	80.43 cu. in. (1.318 liter)			
Bore and stroke	3.07" x 3.62" (78.0 mm x 92.0 mm)			
Compression ratio	22:1			
Rated rpm @ 60/50Hz	1800/1500			
HP @ 1800 rpm	19 Standby / 17 Prime			
Maximum angle of operation	15 continuous, 30 intermittent			
Exhaust elbow connection	2" OD (50.8mm)			
Raw water connection	1" OD (25.4mm)			
Dry weight	522 lbs. (236.8 kg) approx.			
Combustion system	Swirl type			
Aspiration	Naturally aspirated			
Lubrication system	Forced lubrication by trochoid pump			
Cooling system	5 quarts (4.7 liters)			
Starting aid	12 volt sheathed type glow plug			
Fuel consumption (approx.)	1800 rpm 1500 rpm			
100% load GPH (LPH)	1.06 (4.0) 0.79 (3.0)			
75% load GPH (LPH)	0.82 (3.1) 0.62 (2.3)			
50% load GPH (LPH)	0.62 (2.4) 0.47 (1.8)			
25% load GPH (LPH)	0.44 (1.7) 0.35 (1.3)			
Fuel injection pump	Bosch type			
Governor	Electronic			
Injectors	Throttle type			
Fuel Filter	Primary and secondary			
Fuel transfer pump	12 volt electric type			

Fuel supply and return piping	1/4" ID (6.35 mm) minimum		
	3/8" ID (9.53 mm) maximum		
Lube oil filter	Full flow, spin-on element		
Lubricant capacity	4.0 quarts (3.8 liters)		
Starting motor	12 volt, solenoid, actuated shift		
Alternator	50 amps (12 volts)		
Cranking amps	240 @ 69 degrees F		
Electrical system	12 volts DC, negative ground		

Construction – Engine Components					
Cylinder head	Cast Iron				
Cylinder block	Cast Iron				
Crankshaft	Forged crankshaft, four main bearings				
Valves	Overhead rotating type				
Fuel System	Self-bleeding				
Intake system	Tuned intake silencer for maximum noise reduction				
Cooling system	Fresh water-cooled with shell and tube type heat exchanger				
Exhaust manifold	Cast aluminum, fresh water-cooled				

Optional Equipment Remote digital display and start/stop Sound Guard SST Hydro-hush muffler and fittings; fuel water separator Anti-siphon valve with 1" inch stainless steel loop Ship-to-shore switch; power take-off adapter "A" on board spare parts kit; "B" extended cruising spare parts kit Technical manual Generator set available painted white upon request (standard red)





Weight: 90 lbs.

(41kg)